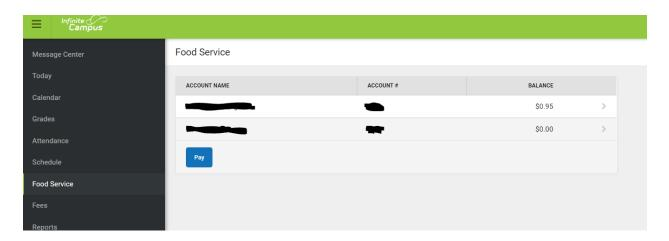
Making a Food Service Payment Online

Online deposits can be made using credit card or checking account. To make a payment to your child(ren)'s food service account, follow the steps below!

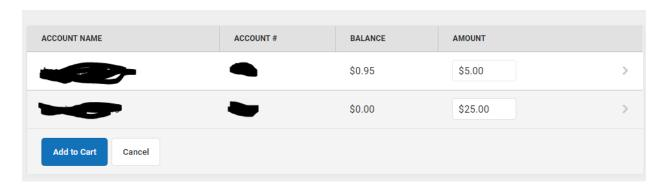
1. Log onto your Infinite Campus parent portal.

(Go to www.campbellcountyschools.org . Click the Parents/Students tab at the top and then choose Infinite Campus Student/Parent Portal)

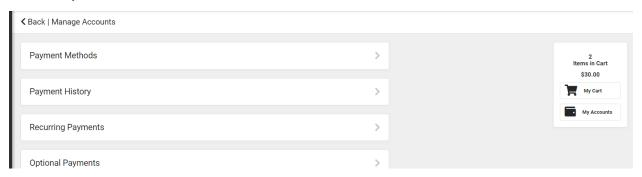
2. Once logged into the portal, click on the Food Service tab on the left navigation panel. Click Pay.



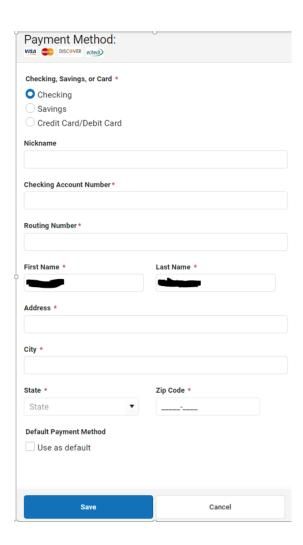
3. Add the amount you want to add to each child's account and click Add to Cart.



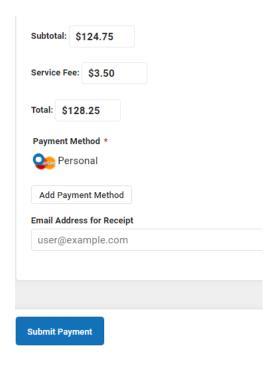
4. On the right, go to *My Accounts* to confirm or add payment methods you have on file. Click on *Payment Methods*.



5. Click *New* to add a new payment method and fill in the following information:



6. Go back to My Cart to check out. Submit payment once information is verified.



If online payments are not convenient for you, you are always welcome to send cash or check with your child to deposit at the school cafeteria or you can mail a check to:

Campbell County Board of Education, Central Office 101 Orchard Lane Alexandria, KY 41001

ATTN: Food Service